



Disclaimer

Forward-Looking Information

This presentation contains forward-looking statements within the meaning of Section 27A of the Securities Act of 1933, as amended, and Section 21E of the Securities Exchange Act of 1934, as amended. All statements contained in this presentation that do not relate to matters of historical fact should be considered forward-looking statements, including, without limitation, statements concerning our business strategy, position and operations; expected sales trends, opportunities and growth; the ongoing COVID-19 pandemic; the expected benefits and impact of Bioventus' products, including in certain regions, and biologic drug candidates; and the Company's financial guidance and expected financial performance. In some cases, you can identify forward-looking statements by terminology such as "aim," "anticipate," "assume," "believe," "contemplate," "continue," "could," "due," "estimate," "expect," "goal," "intend," "may," "objective," "plan," "predict," "potential," "positioned," "seek," "should," "target," "will," "would" and other similar expressions that are predictions of or indicate future events and future trends, or the negative of these terms or other comparable terminology, although not all forward-looking statements contain these words. Forward-looking statements are inherently subject to risks and uncertainties, some of which cannot be predicted or quantified. Factors that could cause actual results to differ materially from those contemplated in this presentation include, but are not limited to, statements about the adverse impacts on our business as a result of *** the COVID-19 pandemic; our dependence on a limited number of products; our ability to develop, acquire and commercialize new products, line extensions or expanded indications; the continued and future acceptance of our existing portfolio of products and any new products, line extensions or expanded indications by physicians, patients, third-party payers and others in the medical community; our failure to obtain or maintain required regulatory clearances and approvals of product candidates, line extensions or expanded indications; our ability to complete acquisitions or successfully integrate new businesses, products or technologies in a cost-effective and nondisruptive manner; competition against other companies; the negative impact on our ability to market our HA products due to the reclassification of HA products from medical devices to drugs in the United States by the FDA; our ability to attract, retain and motivate our senior management and qualified personnel; our ability to continue to research, develop and manufacture our products if our facilities are damaged or become inoperable; failure to comply with the extensive government regulations related to our products and operations; and the other risks identified in the Risk Factors section of the Company's public filings with the Securities and Exchange Commission ("SEC"), including Bioventus' Annual Report on Form 10-K for the year ended December 31, 2020, as such factors may be updated from time to time in Bioventus' other filings with the SEC, which are accessible on the SEC's website at www.sec.gov and the Investor Relations page of Bioventus' website at ir.bioventus.com. Except to the extent required by law, the Company undertakes no obligation to update or review any estimate, projection, or forward-looking statement. Actual results may differ materially from those set forth in the forward-looking statements.

Use of Estimates

Certain information in this presentation has been obtained from outside sources. While such information is believed to be reliable for the purposes used herein, no representations are made as to the accuracy or completeness thereof and we take no responsibility for such information. Unless otherwise indicated, information contained in this presentation concerning our industry and markets in which we operate is based on information from iData Research, Inc. Management projections, assumptions and estimates of future performance are derived from publicly available information released by independent industry analysts and third-party sources, as well as data from our internal research, and are based on assumptions made by us upon reviewing such data and our knowledge of such industry and markets which we believe to be reasonable. We have not independently verified the accuracy or completeness of the information contained in the industry publications and other publicly available information. These projections, assumptions and estimates are necessarily subject to uncertainty and risk due to a variety of factors.

The information in this presentation is current only as of its date and is subject to change. We undertake no obligation to update this information in light of new information, future events or otherwise.

Non-GAAP Financial Information

The non-GAAP financial measures contained in this presentation (including, without limitation, EBITDA, Adjusted EBITDA and free cash flow) are not GAAP measures of our financial performance or liquidity and should not be considered as alternatives to net income (loss) as a measure of financial performance or cash flows from operations as measures of liquidity, or any other performance measure derived in accordance with GAAP. Adjusted EBITDA should not be construed as an inference that our future results will be unaffected by unusual or non-recurring items. Additionally, EBITDA and Adjusted EBITDA are not intended to be measures of free cash flow for management's discretionary use, as they do not reflect tax payments, debt service requirements, capital expenditures, and certain other cash costs that may recur in the future, including, among other things, cash requirements for working capital needs and cash costs to replace assets being depreciated and amortized. Management compensates for these limitations by relying on our GAAP results in addition to using EBITDA and Adjusted EBITDA supplementally. EBITDA and Adjusted EBITDA are included in this presentation because they are key metrics used by management and our board of managers to assess our financial performance. EBITDA and Adjusted EBITDA are frequently used by securities analysts, investors and other interested parties in their evaluation of the operating performance of companies in industries similar to ours. Our management also uses EBITDA and Adjusted EBITDA are not necessarily comparable to similarly titled captions of other companies due to different methods of calculation.

®bioventus®

Experienced Leadership Team

Ken Reali, Chief Executive Officer

Former CEO of:







Former Executive of:

SmithNephew





Greg AnglumSVP, Chief Financial Officer







Alessandra Pavesio SVP, Chief Science Officer







John NosenzoSVP, Chief Commercial Officer







Tony D'Adamio SVP, General Counsel







Leigh Ann Stradford
SVP, Chief HR Officer
Smith-Nephew





Katrina ChurchChief Compliance Officer





Chris YamamotoSVP, Business Development & Strategy







Miguel Beltran-Delgado SVP, Operations





bioventus[®]

Key Investment Highlights







4. Robust free cash flow conversion

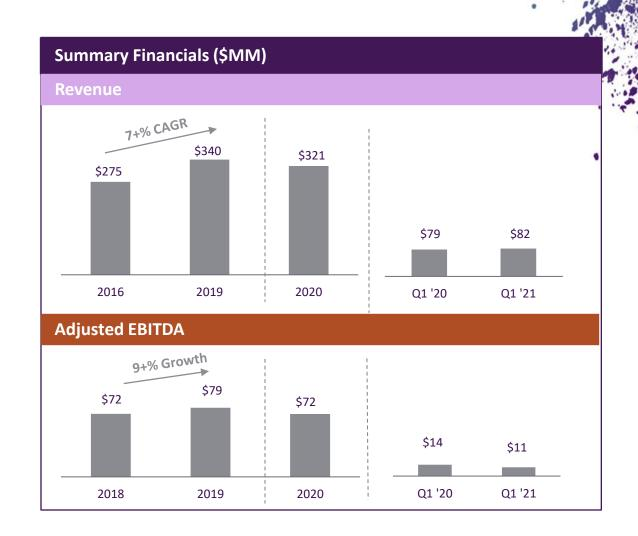


5. Experienced management team with a track record of value creation

dbioventus®

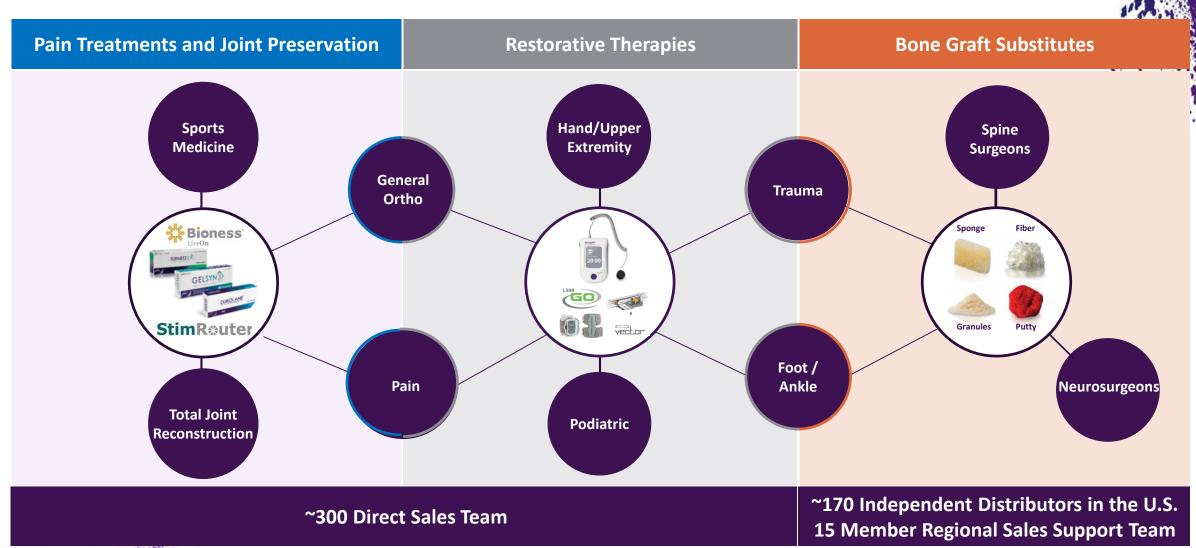
Bioventus At a Glance

- Bioventus offers clinically differentiated, cost efficient, and minimally invasive treatments that engage and enhance the body's natural healing process
 - The only complete portfolio of single, three and five injection HA viscosupplementation therapies
 - Fastest growing participant in the bone graft substitute market
 - Exogen system is the number one prescribed bone healing treatment for long bone fractures by revenue⁽¹⁾
 - 5 FDA approved and commercialized Advanced Rehabilitation devices focused on restoring extremity utilization through Functional Electrical Stimulation (FES).
 - Recognized technology leader in Peripheral Nerve Stimulation (PNS) to treat post surgical pain within high-growth neuromodulation market.
- An estimated \$13BN+ global market opportunity, with compelling industry dynamics and multiple growth drivers





Broad Customer and Market Access



® bioventus®

Bioventus Offers Clinically Differentiated, Cost Efficient, and Minimally Invasive **Treatments** That Engage and Enhance the Body's Natural Healing Processes......

Pain Treatments and Joint Preservation

Bone Graft Substitutes

Restorative Therapies



















.....we believe our portfolio of products plays a critical role in supporting the body's own healing mechanisms to heal or eliminate pain

We are the Fastest Growing and Now the Second Largest US HA⁽¹⁾ Provider

Products

- ✓ Knee OA pain relief
- ✓ Complete portfolio offering 1,3 & 5 injection regimens
- ✓ Long Term Exclusive
 Distribution Agreements
- ✓ Peripheral Nerve Stimulation (PNS) – alternative to Opioids.









Market

~14MM

OA Patients⁽²⁾

~\$2BN

Global HA Market⁽³⁾

#2

Participant in U.S. HA Market⁽³⁾

~\$6BN
Global PNS Market⁽⁴⁾

Growth Strategy

Market Expansion:

- Grow share through access and channel expansion
- International growth
- Leverage Orthopedic call points for post-surgical pain with PNS

New Planned Product Introductions:

- Placental Tissue Biologic MOTYS
- Biologic Shoulder Repair PROcuff Bioimplar
- Implantable nerve stimulation **TalisMann**

M&A Opportunities

Recent acquisition of Bioness allows for the leverage of our sales force and customer call points in Sports Medicine, Total Joint Reconstruction, Foot/Ankle/Podiatric) to expand the market penetration of Bioness products

- Hyaluronic Acid "HA"
- 2. Deshpande BR, et al. Number of persons with symptomatic knee osteoarthritis in the US: impact of race and ethnicity, age, sex, and obesity. Arthritis Care Res 2016;68:1743-50
- 3. SmartTRAK Business Intelligence
- LSI procedure database, clinical literature & McKinsey research

Pain Treatments and Joint Preservation: Development and Pipeline

motys

- ~\$110MM U.S. amniotic tissue market for orthopedic, sports and spine applications, with projected 25% CAGR from 2019 through 2023⁽¹⁾
- Received IND Approval in Q4
 2020, began clinical studies
 in Q1 2021; in parallel, we
 intend to pursue a BLA for
 the product



- CartiHeal's Agili-C technology is the only off-the-shelf aragonite scaffold implant designed to address osteochondral defects in the knee
- Potentially unlocks applications for the millions of patients in the global knee cartilage repair market, which we estimate at over \$1.3 billion
- Granted FDA breakthrough device designation in Q4'20 for the treatment of certain knee-joint surface lesions
- Option to acquire this technology from CartiHeal upon PMA approval
- Submitted CartiHeal's non-clinical PMA Module in Q1'21 & expects to complete its Modular PMA submission in Q4'21



- Exclusive Collaboration Agreement with Harbor to commercialize ProCuff
- Bio-inductive collagen implant for regeneration of tendon tissue in the rotator cuff
- 534,000 rotator cuff injuries surgically repaired in the US in 2020, at least 25% of which are inscope⁽¹⁾
- Have completed a pilot sheep implantation study
- Expects to submit 510(K) in 2022

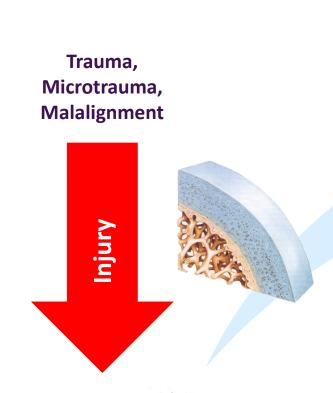
TalisMann

- TalisMann is a next generation, less invasive, implantable PNS, offering more localized access to smaller nerve areas, enabling targeted treatment.
- Patent protected Electric Field Conduction (EFC) delivery method, overcoming RF attenuation.
- ~8 million extremity surgeries each year in the US alone (3)
- Expects FDA clearance in 2022

² Millonnium Possarch Group Ir



Bioventus Biologic Portfolio for Pain Treatments and Joint Preservation

























Portfolio of Orthobiologic Products to Supplement Bone Growth

Products

- Used to supplement bone growth, primarily in spine surgery
- Differentiated clinical data
- Can be used in conjunction with any orthopedic fixation and spinal fusion implant

Granules













Sponge



Fiber



≥osteo**matrix**™

<pr

Sosteoamp



Market

~\$2.0BN U.S. Market⁽¹⁾

Growing 3.6%-5.6%

from 2019 to 2024 according to iData Research(1)(2)

~1.3MM Procedures

Used Bone Graft Substitutes in 2019⁽¹⁾

~\$55MM Bioventus **Global Sales in 2019**

~3%

Market Share

Growth Strategy

Market Expansion:

- Grow share through access and channel expansion
- International growth

New product introductions:

Signafuse Bioactive Strip



- Osteoblastic differentiation compared to other synthetics
- Focus on Posterolateral Fusion procedure
- Launched August 2020



- Designed for enhanced handling characteristics
- Focus on Minimally Invasive Surgical Spine Fusions
- Expected to launch in H2 2021

M&A opportunities

^{1.} As of 2019; iData Research: US Market Report Suite for Orthopedic Biomaterials

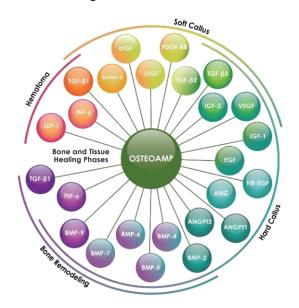
owing procedures: orthopedic spine bone grafting procedures growing at 3.6%; trauma bone graft substitute procedures growing at 4.0%; other surgeries excluding craniomaxillofacial growing at 5.6%



Bioventus Platform Technologies



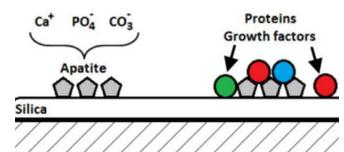
Allograft bone graft substitute with retained growth factors to support bone formation





Bioactive synthetic bone graft with osteostimulative properties to activate bone cells







Established Market Leader; Building Clinical Evidence to Expand Label

Products

✓ Uniquely Indicated for most nonunion fractures & select fresh fractures



√ 20 minutes / day home treatment



- Advanced rehab products restore extremity utilization.
- √ 17 of top 20 rehab hospitals in US are customers

Market

~\$250MM Long bone stimulation U.S. Market⁽¹⁾

#1

Prescribed Bone Healing Treatment for Long Bones⁽²⁾

~\$1.75B Advanced Rehabilitation Global Market⁽³⁾

Growth Strategy

Market Expansion:

- Expand indications for use
- International growth
- Transition focus from Neuro rehab to Ortho & Neuro rehab
- Recent acquisition of Bioness allows for the leverage of our sales force and customer call points in Total Joint Reconstruction,
 Foot/Ankle/Podiatric to expand the market penetration of Bioness products

Product Extension:

- "B.O.N.E.S." clinical study Treatment of fresh fractures to mitigate risk of fracture non-union in pre-disposed patients:
 - 5th Metatarsal Submitted PMA in Q4 2020
 - Scaphoid Enrollment complete in Q4 2020
 - Tibia Expects to complete enrollment in 2021
- Continuous product improvements

M&A Opportunities: Opportunities for M&A in Restorative Therapies and in leveraging reimbursement business model

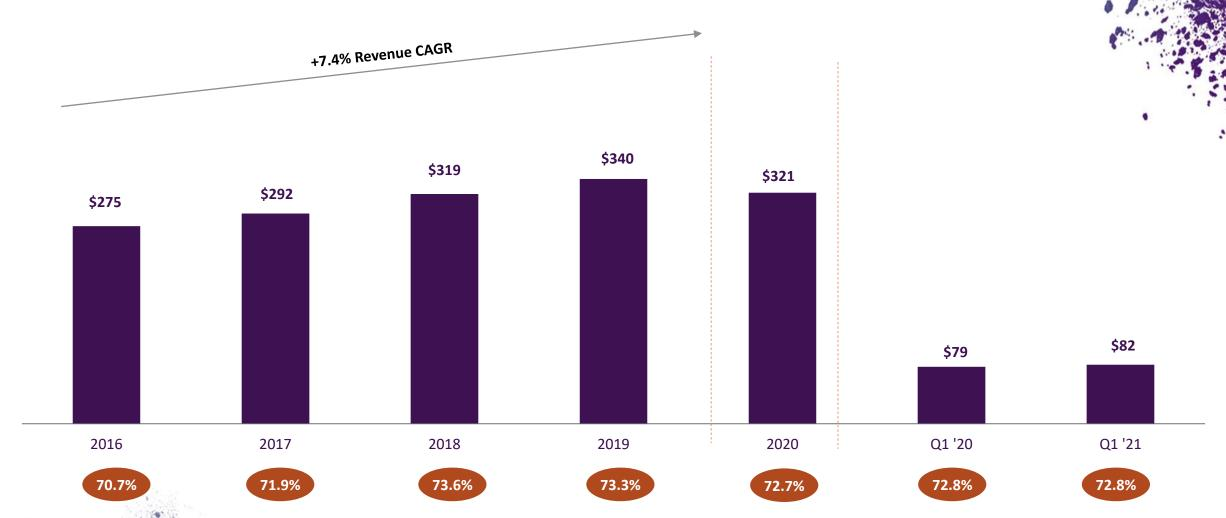
^{- 13 - 1.} As of 2019; iData Research: U.S. Market Report Suite For Orthopedic Trauma Devices

^{2.} Wu N, Lee Y, Segina D, Murray H, Wilcox T, Boulanger L. Economic burden of illness among US patients experiencing fracture nonunion. Orthop Res Rev. 2013;5:21-33 Segina D, Murray H, Wilcox T, Boulanger L. Economic burden of illness among US patients experiencing fracture nonunion. Orthop Res Rev. 2013;5:21-33

³ Decision Resources Group (IDRG)



Strong Track Record of Revenue Growth (\$MM)

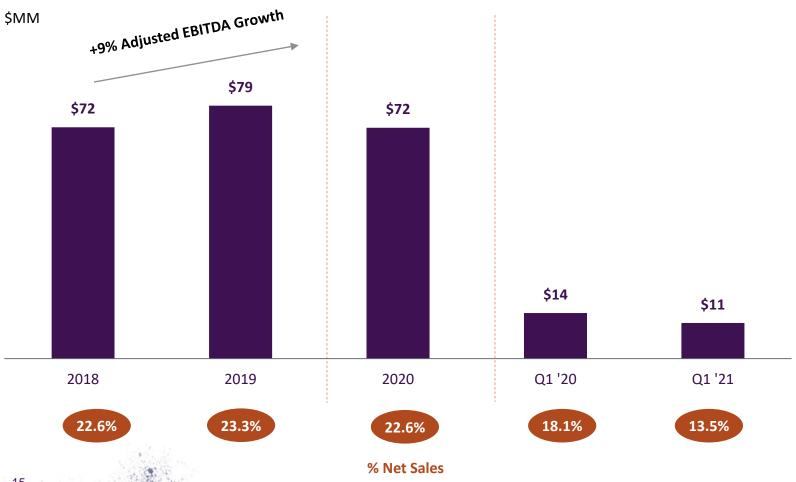


Gross Margin (%)



Strong Track Record of Improving Profitability

Adjusted EBITDA



- ✓ 70%+ Gross Margins
- ✓ Expanding Operating Margin
- ✓ Strong Cash Position (\$124MM at end of Q1 '21)
- >90% of EBITDA converts to free cash flow



Adjusted EBITDA Reconciliation

	Twelve Months Ended			Three Months Ended	
(\$, thousands)	December 31, 2020	December 31, 2019	December 31, 2018	April 3, 2021	March 28, 2020
Net income	14,722	8,113	4,443	24,528	10,486
Depreciation and amortization	28,642	30,316	29,238	7,184	7,265
Income tax (benefit) expense	1,192	1,576	1,664	(73)	39
Interest (income) expense	9,751	21,579	19,171	(2,876)	2,381
Equity compensation	10,103	10,844	14,325	(22,412)	(7,026)
COVID-19 benefits, net	(4,123)	-	-	-	-
Succession and transition charges	5,609	-	-	157	773
Restructuring costs	563	575	1,373	-	-
Impairment of intangible assets	-	-	489		-
Change in fair value of contigent consideration	-	-	(739)	-	-
Foreign currency impact	(117)	8	234	(52)	86
Acquisition costs	467	-	-	3,196	-
Equity loss in unconsolidated investments	-	-	-	469	-
Other non-recurring costs	5,633	6,177	1,973	949	242
Adjusted EBITDA	\$ 72,443	\$ 79,188	\$ 72,171	\$ 11,070 \$	14,246

& bioventus®

Strategy to Continue Building a Market-leading Company

